
DS1 Ballast Board

(Part # 6800190 & 6800191)



The **DS1** Ballast Board is to be used as a replacement ballast board for the Desk-Lite model # **DES-121**. Use part # **6800190** for 120VAC and part # **6800191** for 230VAC. For latest warranty information, see the Kino Flo website at **www.kinoflo.com**

(**Note:** The DS1 ballast board has conformal coating seal, surface mounted components. No serviceable parts available. Please contact Dealer for service.)




Part No. 3120101 10-17-2013

Ballast Board Removal & Installation



1) Remove reflector and two (2) screws.




4) Install new ballast board. (Note: Do not remove protective cardboard.)



2) Remove three (3) ballast board screws.



5) Install AC input/output connector and three (3) ballast screws.



3) Remove AC input/output connector and remove old ballast board.



6) Replace reflector and two (2) screws.

For latest Warranty information and Certifications, see Kino Flo website at www.kinoflo.com.

Environmental: Disposal of Old Electrical & Electronic Equipment.



This symbol on the product or on its packaging indicates that this product shall not be treated as household waste. This product is made of recyclable materials and should be disposed of in accordance with governmental regulations.